$36 \times 36 \times 79$ inches



FEATURES

- Shower stall
- Diagonal tile
- Molded toiletry shelves
- Above-floor rough
- Slip-resistant textured bottom
- Center drain
- AcrylX[™] applied acrylic surface
- Lifetime limited warranty

OPTIONS

- Grab bar reinforcement
- Factory installed assisted care grab bars
- Brass shower drain
- Shower door series LOO2

AQUATIC ADVANTAGE

- National distribution
- 7 manufacturing facilities
- Private fleet
- Centralized customer service
- Field support

COLOR OPTIONS

| Stock | Upgraded | Premium |
|-------|---------------------------------|--|
| White | Almond Linen/Biscuit Bone | Black Mexican Sand Sand Bar Sterling Silver |





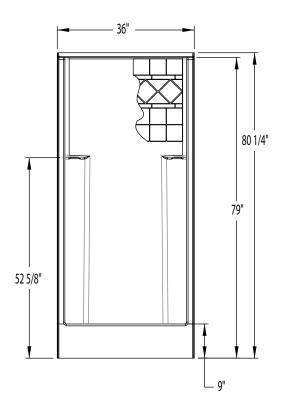


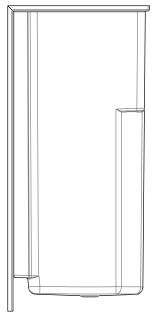
1363DTCM

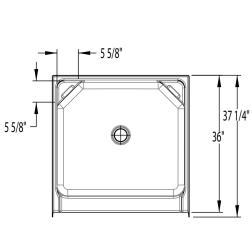
AFR: Allows for above the floor installation of waste, overflow and drainage.

 $36 \times 36 \times 79$ inches









FEATURES Ibs

Dimensional Tolerance \pm %". Dimensions needed for site preparation should be measured from the unit. Aquatic assumes no responsibility for preparatory work.

| Model # | Material | Wall Finish | Pieces | Drain | Seat | Net Wt. | Pkg. Wt. |
|----------------------|----------|---------------|--------|--------|------|---------|----------|
| AFR Shower #1363DTCM | AcrylX™ | Diagonal Tile | 1 | Center | _ | 99 | 104 |

DIMENSIONS

| Specifications | inches |
|---------------------------------|-------------|
| Width: Overall / Net | 36 |
| Depth: Overall / Net | 37 1/4 / 36 |
| Height: Overall / Net | 80 1/4 / 79 |
| Enclosure Opening | 32 |
| Skirt Height | 9 |
| Drain Rough-In (from Back Wall) | 15 3⁄4 |
| Drain Rough-In (from Side Wall) | 18 |
| Drain: Diameter / Clearance | 3/4 / 3 3/4 |

FRAMING DIMENSIONS inches

| Туре | D Depth | W Width | H Height | A | В | С |
|--------|-------------------|-------------------|-------------|---------|----|-------------|
| Alcove | 37 1/4 | 36 ½ | _ | Box Out | 18 | 15 ¾ |

